

## Haultain Block Party Sponsorship Request HaultainParty.ca

### Event Date: Saturday July 19, 2025 3:30pm – 9:30pm

Dear Local Business,

We're looking for support for our 3<sup>rd</sup> Annual Haultain Neighbourhood Block Party which takes place **Saturday July 19, 2025 from 3:30-9:30pm**.

Haultain is between Cumberland & Broadway, and between Taylor & 8<sup>th</sup> Street. There are over 500 homes in the area and our party gathers approximately 300 people each year.

We have a live band, a bouncy castle, snow cones, young entrepreneurs, a car show, basketball hoops, and we've requested a visit from the Saskatoon Fire Department again this year.

Last year, just for fun, we hired an actor to play Sir Frederick Haultain (a political figure from Saskatchewan's history) and emerge from a 'time machine' speaking Victorian English and entertaining the crowd.

We want to show our appreciation by inviting your staff to our Third Annual Haultain Block Party which takes place on the 1100 block of 4<sup>th</sup> St East between McKinnon and Munroe.

We're also wondering if there might be any type of sponsorship you would be interested in providing for our gathering. As little as a \$75 donation would go a long way with us and it could help you directly reach customers who live in your local area. We gladly accept any and all donations including prizes that we can raffle off for fundraising.

We'll put your logo and link on our web site, in all our emails, and on posters in the neighbourhood before and during the party.

You're also welcome to do some advertising during the event, such as hand out stickers, put up a sign/booth or we're open to suggestions but rest assured that our party-goers will be made aware of your generous contributions.

If you have any questions, please don't hesitate to contact me any time! Steve Dawe (306) 270-1210 info@haultainparty.ca

#### Bronze - \$75 (or prizes to give out)

- nice-sized, logo in the footer of our website, , the bottom of any emails
- If you sign-up before July 15th nice -sized logo on 50 full color 11 x 17' posters that will be put on light posts in the area on July 16th and will remain up until the day after the party
- nice -sized logo on 20 full color, 11 x 17' posters that will be displayed on light posts during the event in the main party area.
- You can put up a small sign at a designated location during the event.
- Your staff are invited to attend and enjoy and free burger/chicken burger and drink

#### Silver - \$200

- Medium-sized, logo in the footer of our website, the bottom of any emails
- If you sign-up before July 15th medium-sized logo on 50 full color 11 x 17' posters that will be put on light posts in the area on July 16th and will remain up until the day after the party
- Medium-sized logo on 20 full color, 11 x 17' posters that will be displayed on light posts during the event in the main party area.
- You can put up a small sign at a designated location during the event.
- Your staff are invited to attend and enjoy and free burger/chicken burger and drink

#### Gold - \$500

- Large, prominent logo at the top of our website, the bottom of any emails
- If you sign-up before July 15th Large, prominent logo on 50 full color 11 x 17' posters that will be put on light posts in the area on July 16th and will remain up until the day after the party
- Large, prominent logo on 20 full color, 11 x 17' posters that will be displayed on light posts during the event in the main party area.
- You may put up a small sign at a designated location during the event.
- You may have staff hand out promotional items during the event.
- Your staff are invited to attend and enjoy and free burger/chicken burger and drink

#### Some of Our Costs

item	cost
juggler	\$ 200.00
hot dog buns	\$ 50.00
hot dogs	\$ 125.00
drinks	\$ 100.00
condiments	\$ 30.00
bathrooms	\$ 120.00
prizes	\$ 75.00

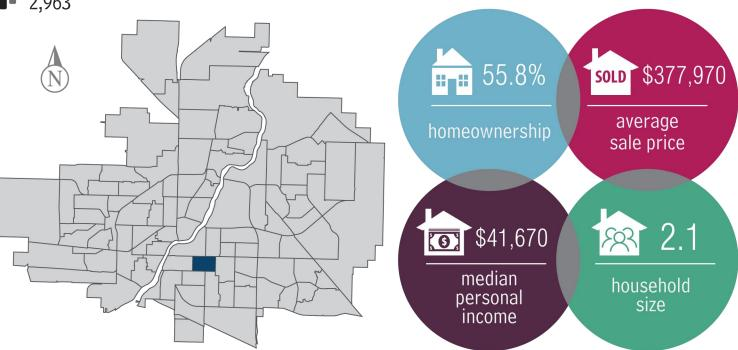
item	cost		
snow cone	\$	120.00	
wine	\$	500.00	
dog rescue	\$	75.00	
band	\$	300.00	
permit	\$	40.00	
printing	\$	40.00	
bouncy castle	\$	150.00	
fire wood	\$	50.00	

# Haultain

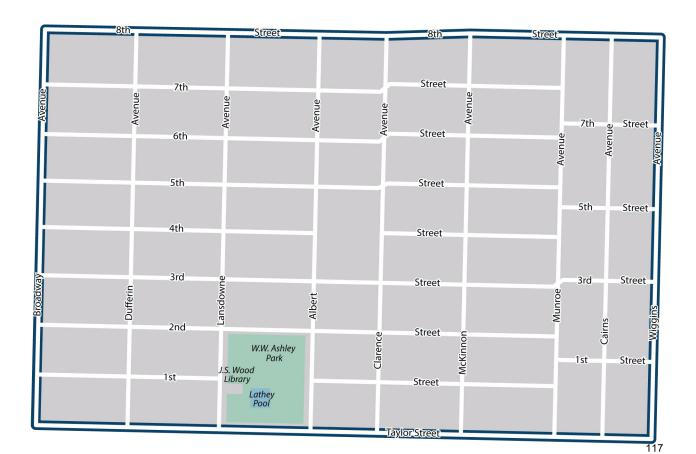


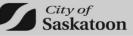


Population 2,963



COMMUNITY QUICK FACTS

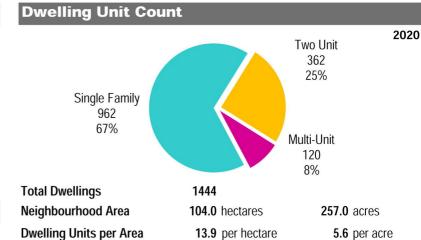




#### Household Structure

One-family households 665
5
Multiple-family households 15
Non-family households 655
Total lone-parent families 130
Total households 1330
Household size 2.1

2016



Source: 2016 Census

#### Age of Dwelling

Before 1960		240/	62%
1961-1980 1981-1990	5%	24%	
1991-2000	1%		
2001-2005	2%		
2006-2010	2%		
2011-2016	5%		

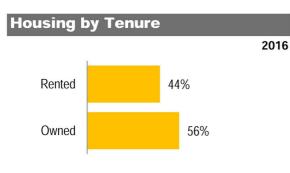
#### Source: 2016 Census

Housing Affordability			
Median Multiple	2019	2020	
Saskatoon	4.11	3.98	
Haultain	4.12	4.23	
Nets Medice Multiple (2000) and a least			

Note: Median Multiple of 3.0 & under is rated as "affordable'

Source: City of Saskatoon, Assessment & Taxation and RBC Economics Research

Housing Costs	
	2016
Average Owner's Major Payments	\$1,256
Average Gross Rent	\$1,109
Source: 2016 Census	



Source: 2016 Census

13.9 per hectare Source: City of Saskatoon, Planning & Development

Real Estate Sales			
2020	No. of Sales	Avera	ge Price
Condo Townhouse	0	\$	-
High Rise Apt Condo	0	\$	-
Low Rise Apt Condo	1	\$	120,000
Semi-detached	0	\$	-
Semi-detached - two titles	3	\$	533,000
Single Family Dwelling	75	\$	375,208
Source: City of Saskatoon, Assessment & Taxation			
Park Space			
2021	Hecta	ares	Acres
Total Park Area		2.8	6.9
Population per Park Area	10	055.5	427.2
5. 0	ood D - District MD - Mu Use I - Industrial	lti-district	

WW Ashley	D	2.8	6.9
-----------	---	-----	-----

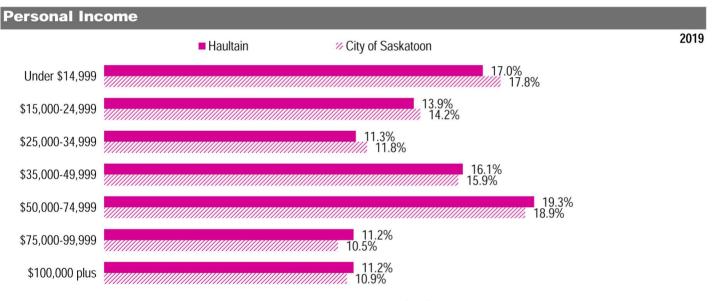
# HAULTAIN

Voter <sup>-</sup>	Furn-out	(%)
Provincial	2007	75%
Federal	2008	52%
Civic	2009	27%
Federal	2011	55%
Provincial	2011	54%
Civic	2012	32%
Federal	2015	72%
Provincial	2016	38%
Civic	2016	39%
Federal	2019	69%
Provincial	2020	57%
Civic	2020	34%

Licensed Home-Based Businesses				
		2019	2020	
	Saskatoon	4958	5280	
	Haultain	64	75	
	Source: City of Sa	askatoon, Busines	s License Program	
Labour Force				
			2019	
		Haultain	Saskatoon	
Labour Force Participation Rate		Haultain 74.0%	Saskatoon 70.1%	
Labour Force Participation Rate Economic Dependency Ratio				
		74.0%	70.1%	
Economic Dependency Ratio	)0)	74.0% 15.0%	70.1% 17.3%	
Economic Dependency Ratio Median Total Income (personal)		74.0% 15.0% \$41,670	70.1% 17.3% \$40,670	

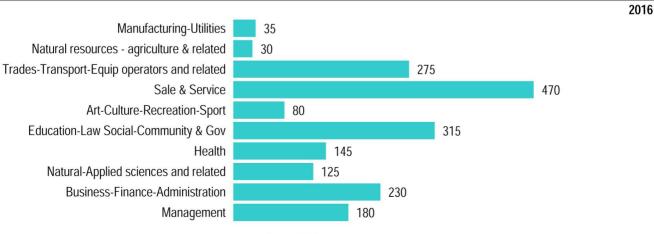
Source: City of Saskatoon, City Clerk's office; Elections Saskatchewan; and Elections Canada

Source: Statistics Canada, Income Statistics Division, T1 Family File (T1FF) based on the final tax file, 2019



Source: Statistics Canada, Income Statistics Division, T1 Family File (T1FF) based on the final tax file, 2019

#### **Major Occupation**



Source: 2016 Census